



IBM Flex System CN4054/CN4054R 10Gb Virtual Fabric Adapters and EN4054 4-port 10GbE Adapter IBM Redbooks Product Guide

The IBM Flex System[™] CN4054 and CN4054R 10Gb Virtual Fabric Adapters are 4-port 10Gb converged network adapters (CNA) for Intel processor-based compute nodes that support Ethernet, iSCSI, and FCoE. The adapters support up to eight virtual NIC (vNIC) devices, where each physical 10 GbE port can be divided into four virtual ports with flexible bandwidth allocation. The CN4054 Virtual Fabric Adapter Upgrade adds FCoE and iSCSI hardware initiator functionality to either adapter. The CN4054R adds support for compute nodes with the Intel Xeon E5-2600 v2 processors.

The IBM Flex System EN4054 4-port 10Gb Ethernet Adapter is based on similar hardware but simply operates as a straight 4-port 10 GbE adapter. The EN4054 it is supported by POWER7 processor-based compute nodes. Figure 1 shows the adapters (they have the same physical appearance).



Figure 1. IBM Flex System CN4054 10Gb Virtual Fabric Adapter and EN4054 4-port 10Gb Ethernet Adapter

Did you know?

This CN4054 is based on industry-standard PCIe architecture and offers the flexibility to operate as a Virtual NIC Fabric Adapter or as a quad-port 10Gb or 1Gb Ethernet device. Because this adapter supports up to 16 virtual NICs on a single quad-port Ethernet adapter, you see benefits in cost, power/cooling, and data center footprint by deploying less hardware. Compute nodes like the x240 support up to two of these adapters for a total of 32 virtual NICs per system.

Part number information

IBM Flex System is a new category of computing that integrates multiple server architectures, networking, storage, and system management capability into a single system that is easy to deploy and manage. IBM Flex System has full built-in virtualization support of servers, storage, and networking to speed provisioning and increased resiliency. In addition, it supports open industry standards, such as operating systems, networking and storage fabrics, virtualization, and system management protocols, to easily fit within existing and future data center environments. IBM Flex System is scalable and extendable with multi-generation upgrades to protect and maximize IT investments.

Description	Part number	Feature code (x-config)	Feature code (e-config)
IBM Flex System CN4054 10Gb Virtual Fabric Adapter	90Y3554	A1R1	1759
IBM Flex System CN4054R 10Gb Virtual Fabric Adapter	00Y3306	A4K2	A4K2
IBM Flex System CN4054 Virtual Fabric Adapter Upgrade*	90Y3558	A1R0	1760
IBM Flex System EN4054 4-port 10Gb Ethernet Adapter	None	None	1762

Table 1.	Ordering	part n	umbers	and	feature	codes
	Oracing	μαιτικ	unibers	anu	icature	coucs

* Added FCoE and iSCSI functionality to CN4054 or CN4054R; One upgrade needed per adapter

The adapter part numbers include the following items:

- One adapter
- Documentation CD
- Important Notices flyer

The IBM Flex System CN4054 and CN4054R 10Gb Virtual Fabric Adapters can be upgraded to run storage protocols iSCSI and FCoE by applying the upgrade licence, IBM Flex System CN4054 Virtual Fabric Adapter Upgrade, part number 90Y3558. The IBM Flex System EN4054 4-port 10Gb Ethernet Adapter does not support this upgrade.

Features

All three adapters have these features:

- Four-port 10 Gb Ethernet adapter
- Two ASICs per adapter:
 - CN4054: Dual-ASIC Emulex BladeEngine 3 (BE3) controller
 - CN4054R: Dual-ASIC Emulex BladeEngine 3R (BE3R) controller
 - EN4054: Dual-ASIC Emulex BladeEngine 3 (BE3) controller
- Connection to either 1 Gb or 10 Gb data center infrastructure (1 Gb and 10 Gb auto-negotiation)
- PCI Express 3.0 x8 host interface (The p260 and p460 support PCI Express 2.0 x8.)
- Full-duplex (FDX) capability
- Bus-mastering support
- Direct memory access (DMA) support
- Preboot Execution Environment (PXE) support

- IPv4/IPv6 TCP, UDP checksum offload
 - Large send offload (LSO)
 - Large receive offload
 - Receive side scaling (RSS)
 - IPv4 TCP Chimney Offload
 - TCP Segmentation Offload
- VLAN insertion and extraction
- Jumbo frames up to 9000 bytes
- Load balancing and failover support, including adapter fault tolerance (AFT), switch fault tolerance (SFT), adaptive load balancing (ALB), teaming support, and IEEE 802.3ad
- Enhanced Ethernet (draft)
 - Enhanced Transmission Selection (ETS) (P802.1Qaz)
 - Priority-based Flow Control (PFC) (P802.1Qbb)
 - Data Center Bridging Capabilities eXchange Protocol, CIN-DCBX and CEE-DCBX (P802.1Qaz)
- Supports Serial over LAN (SoL)
- Total Max Power: 23.1 W

The CN4054 and CN4054R 10Gb Virtual Fabric Adapters also support the following additional features:

- Operates either as a 4-port 1/10 Gb Ethernet adapter or supports up to 16 vNICs.
- Supports Unversal Fabric Port (UFP)
- In virtual NIC (vNIC) mode, it supports:
 - Virtual port bandwidth allocation in 100 Mbps increments.
 - Up to 16 virtual ports per adapter (four per port).
 - With the CN4054 Virtual Fabric Adapter Upgrade, 90Y3558, four of the 16 vNICs (one per port) support iSCSI or FCoE.
- Supports for two vNIC modes: IBM® Virtual Fabric Mode and Switch Independent Mode
- Wake On LAN support.
- With the CN4054 Virtual Fabric Adapter Upgrade, 90Y3558, the adapter adds FCoE and iSCSI hardware initiator support.
 - iSCSI support is implemented as a full offload and presents an iSCSI adapter to the operating system.
- TCP Offload Engine (TOE) support with Windows Server 2003, 2008, and 2008 R2 (TCP Chimney) and Linux.
 - Connection and its state are passed to the TCP offload engine.
 - Data transmit and receive is handled by adapter.
 - Supported with iSCSI.

CN4054 / CN4054R modes of operation

The CN4054 and CN4054R 10Gb Virtual Fabric Adapters support two vNIC modes of operation in addition to pNIC mode:

- IBM Virtual Fabric Mode. This mode only works in conjunction with any of the following switches installed in the chassis:
 - IBM Flex System Fabric CN4093 10Gb Converged Scalable Switch
 - IBM Flex System Fabric EN4093R 10Gb Scalable Switch
 - IBM Flex System Fabric EN4093 10Gb Scalable Switch

In this mode, the adapter communicates with the switch module to obtain vNIC parameters (using DCBX). Also, a special tag within each data packet is added and later removed by the NIC and switch for each vNIC group to maintain separation of the virtual channels.

In vNIC mode, each physical port is divided into four virtual ports, providing a total of 16 virtual NICs per adapter. The default bandwidth for each vNIC is 2.5 Gbps. Bandwidth for each vNIC can be configured at the switch from 100 Mbps to 10 Gbps, up to a total of 10 Gb per physical port. The vNICs can also be configured to have 0 bandwidth if you must allocate the available bandwidth to fewer than eight vNICs. In IBM Virtual Fabric Mode, you can change the bandwidth allocations through the switch user interfaces without requiring a reboot of the server.

When storage protocols are enabled on the adapter (using CN4054 Virtual Fabric Adapter Upgrade, 90Y3558), six ports are Ethernet, and two ports are either iSCSI or FCoE

- Switch Independent Mode, where the adapter works with the following switches:
 - Cisco Nexus B22 Fabric Extender for IBM Flex System
 - IBM Flex System EN4023 10Gb Scalable Switch
 - IBM Flex System Fabric CN4093 10Gb Converged Scalable Switch
 - IBM Flex System Fabric EN4093R 10Gb Scalable Switch
 - IBM Flex System Fabric EN4093 10Gb Scalable Switch
 - IBM Flex System Fabric SI4093 System Interconnect Module
 - IBM Flex System EN4091 10Gb Ethernet Pass-thru and a top-of-rack (TOR) switch

Switch Independent Mode offers the same capabilities as IBM Virtual Fabric Mode in terms of the number of vNICs and the bandwidth that each can be configured to have. However, Switch Independent Mode extends the existing customer VLANs to the virtual NIC interfaces. The IEEE 802.1Q VLAN tag is essential to the separation of the vNIC groups by the NIC adapter or driver and the switch. The VLAN tags are added to the packet by the applications or drivers at each end station rather than by the switch.

• In pNIC mode, the expansion card can operate as a standard 10 Gbps or 1 Gbps 4-port Ethernet expansion card. When in pNIC mode, the expansion card functions with all supported I/O modules.

In pNIC mode, the adapter with the CN4054 Virtual Fabric Adapter Upgrade, 90Y3558, applied operates in traditional Converged Network Adapter (CNA) mode with four ports of Ethernet and four ports of storage (iSCSI or FCoE) available to the operating system.

Supported servers

The following table lists the IBM Flex System compute nodes that support the adapters.

Table 2. Supported servers

Description	Part number	x220 (7906)	x222 (7916)	x240 (8737, E5-2600)	x240 (8737, E5-2600 v2)	x440 (7917)	p24L (1457)	p260 (7895)	p270 (7954)	p460 (7895)
CN4054 10Gb Virtual Fabric Adapter	90Y3554	Y	Ν	Y	Ν	Y	Ν	Ν	Ν	Ν
CN4054R 10Gb Virtual Fabric Adapter	00Y3306	Ν	N	Ν	Y	Ν	N	Ν	Ν	N
CN4054 Virtual Fabric Adapter Upgrade	90Y3558	Y	N	Y	Y	Y	Ν	Ν	Ν	Ν
EN4054 4-port 10Gb Ethernet Adapter	fc 1762	Ν	N	N	Ν	Ν	Y	Y	Y	Y

See IBM ServerProven at the following web address for the latest information about the expansion cards that are supported by each blade server type:

http://ibm.com/servers/eserver/serverproven/compat/us/

I/O adapter cards are installed in the slot in supported servers, such as the x240, as highlighted in the following figure.




Figure 2. Location of the I/O adapter slots in the IBM Flex System x240 Compute Node

Embedded 10Gb Virtual Fabric Adapter

Some models of the x240 include an Embedded 10Gb Virtual Fabric Adapter (VFA, also known as LAN on Motherboard or LOM) built into the system board:

- x240 models 8737-x2x and E5-2600 processors have an Embedded 10Gb Virtual Fabric Adapter based on the BE3 controller
- x240 models 8737-x4x and E5-2600 v2 processors have an Embedded 10Gb Virtual Fabric Adapter based on the BE3R controller

Each x240 model that includes the embedded 10Gb VFA also has the Compute Node Fabric Connector installed in I/O connector 1 (and physically screwed onto the system board) to provide connectivity to the Enterprise Chassis midplane.

The Fabric Connector enables port 1 on the Embedded 10Gb VFA to be routed to I/O module bay 1 and port 2 to be routed to I/O module bay 2. The Fabric Connector can be unscrewed and removed, if required, to allow the installation of an I/O adapter on I/O connector 1.

The Embedded 10Gb VFA has two 10 GbE ports and has the same features as the 4-port CN4054 10Gb Virtual Fabric Adapter. The Embedded 10Gb VFA also supports iSCSI and FCoE using the upgrade license listed in the following table.

Table 3. Feature on Demand upgrade for FCoE and iSCSI support

Part number	Description
90Y9310	IBM Virtual Fabric Advanced Software Upgrade (LOM)

Supported I/O modules

These adapters can be installed in any I/O adapter slot of a supported IBM Flex System compute node. One or two compatible 1 Gb or 10 Gb I/O modules must be installed in the corresponding I/O bays in the chassis. The following table lists the switches that are supported. When connected to the 1 Gb switch, the adapter will operate at 1 Gb speeds. When connected to the 40 Gb switch, the adapter will operate at 10 Gb speeds.

To maximize the number of adapter ports usable, switch upgrades must also be ordered as indicated in the following table. The table also specifies how many ports of the adapter are supported once the indicated upgrades are applied. Switches should be installed in pairs to maximize the number of ports enabled and to provide redundant network connections.

Description	Part number	Feature code (e-config)	Port count (per pair of switches)*
IBM Flex System EN6131 40Gb Ethernet Switch	90Y9346	ESW6	2
IBM Flex System Fabric CN4093 10Gb Converged Scalable Switch + CN4093 10Gb Converged Scalable Switch (Upgrade 1)	00D5823 49Y4798	ESW2 ESU1	4
IBM Flex System Fabric EN4093R 10Gb Scalable Switch + EN4093 10Gb Scalable Switch (Upgrade 1)	95Y3309 49Y4798	ESW7 3596	4
IBM Flex System Fabric EN4093 10Gb Scalable Switch + EN4093 10Gb Scalable Switch (Upgrade 1)	49Y4270 49Y4798	3593 3596	4
IBM Flex System EN4091 10Gb Ethernet Pass-thru	88Y6043	3700	2
IBM Flex System Fabric SI4093 System Interconnect Module + SI4093 System Interconnect Module (Upgrade 1)	95Y3313 95Y3318	ESWA ESW8	4
IBM Flex System EN2092 1Gb Ethernet Scalable Switch + EN2092 1Gb Ethernet Scalable Switch (Upgrade 1)	49Y4294 90Y3562	3598 3594	4
Cisco Nexus B22 Fabric Extender for IBM Flex System	94Y5350	ESWB	2
IBM Flex System EN4023 10Gb Scalable Switch (Base switch has 24 port licenses; Upgrades 1 & 2 may be needed)	94Y5212	ESWD	4

Table 4. I/O modules and upgrades for use with the CN4054 and EN4054 adapters

* This column indicates the number of adapter ports that will be active if indicated upgrades are installed. See the following section for details.

I/O module upgrades

To take advantage of the capabilities of the CN4058 adapter, I/O modules should be upgraded as follows to maximize the number of active internal ports:

- For CN4093, SI4093, EN4093, and EN4093R switches: Upgrade 1 is required as indicated in the
 proceeding table for the CN4093, EN4093, and EN4093R to use all four ports on the adapters. If the
 upgrade is not applied, only two ports per adapter will be connected.
- For the Cisco B22, EN6131 and EN4091 Pass-thru: The EN6131 and EN4091 Pass-thru have only 14 internal ports and therefore supports only ports 1 and 2 of the adapters.
- For the EN2092: Upgrade 1 of the EN2092 is required as indicated in the proceeding table to use all four ports of the adapters. If Upgrade 1 is not applied, only two ports per adapter will connected.

• For the EN4023: The switch comes standard with 24 port licenses which can be used for any internal or external 10 Gb port. Upgrades 1 and 2 each add 16 additional port licenses.

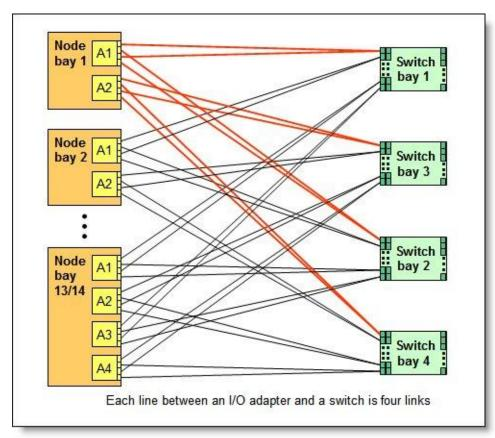
The following table shows the connections between adapters installed in the compute nodes to the switch bays in the chassis.

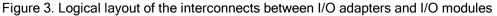
I/O adapter slot in the server	Port on the adapter	Corresponding I/O module bay in the chassis
	Port 1	Module bay 1
Slot 1	Port 2	Module bay 2
	Port 3*	Module bay 1
	Port 4*	Module bay 2
	Port 1	Module bay 3
Slot 2	Port 2	Module bay 4
5101 2	Port 3*	Module bay 3
	Port 4*	Module bay 4
	Port 1	Module bay 1
Slot 3	Port 2	Module bay 2
(full-wide compute nodes only)	Port 3*	Module bay 1
	Port 4*	Module bay 2
	Port 1	Module bay 3
Slot 4	Port 2	Module bay 4
(full-wide compute nodes only)	Port 3*	Module bay 3
	Port 4*	Module bay 4

Table 5. Adapter to I/O bay correspondence

* Ports 3 and 4 require Upgrade 1 of either the EN4093 10Gb or the EN2092 1Gb switch. The EN4091 Pass-thru and Cisco B22 only supports ports 1 and 2 (and only when two I/O modules are installed).

The connections between the adapters installed in the compute nodes to the switch bays in the chassis are shown diagrammatically in the following figure. The figure shows both half-wide servers, such as the x240 with two adapters, and full-wide servers, such as the p460 with four adapters.





Operating system support

The IBM Flex System CN4054 10Gb Virtual Fabric Adapter supports the following operating systems:

- Microsoft Windows Server 2008 R2
- Microsoft Windows Server 2008, Datacenter x64 Edition
- Microsoft Windows Server 2008, Enterprise x64 Edition
- Microsoft Windows Server 2008 HPC Edition
- Microsoft Windows Server 2008, Standard x64 Edition
- Microsoft Windows Server 2008, Web x64 Edition
- Microsoft Windows Server 2012
- Red Hat Enterprise Linux 5 Server x64 Edition
- Red Hat Enterprise Linux 5 Server with Xen x64 Edition
- Red Hat Enterprise Linux 6 Server x64 Edition
- SUSE LINUX Enterprise Server 10 for AMD64/EM64T
- SUSE LINUX Enterprise Server 10 with Xen for AMD64/EM64T
- SUSE LINUX Enterprise Server 11 for AMD64/EM64T
- SUSE LINUX Enterprise Server 11 with Xen for AMD64/EM64T
- VMware ESX 4.1
- VMware ESXi 4.1
- VMware vSphere 5
- VMware vSphere 5.1

The IBM Flex System CN4054R 10Gb Virtual Fabric Adapter supports the following operating systems:

- Microsoft Windows Server 2008 R2
- Microsoft Windows Server 2008, Datacenter x64 Edition
- Microsoft Windows Server 2008, Enterprise x64 Edition
- Microsoft Windows Server 2008 HPC Edition
- Microsoft Windows Server 2008, Standard x64 Edition
- Microsoft Windows Server 2008, Web x64 Edition
- Microsoft Windows Server 2012
- Red Hat Enterprise Linux 5 Server x64 Edition
- Red Hat Enterprise Linux 5 Server with Xen x64 Edition
- Red Hat Enterprise Linux 6 Server x64 Edition
- SUSE LINUX Enterprise Server 11 for AMD64/EM64T
- SUSE LINUX Enterprise Server 11 with Xen for AMD64/EM64T
- VMware vSphere 5
- VMware vSphere 5.1
- VMware vSphere 5.5

The EN4054 4-port 10Gb Ethernet Adapter supports the following operating systems:

- AIX Version 6.1
- AIX Version 7.1
- IBM i 6.1
- IBM i 7.1
- SUSE LINUX Enterprise Server 11 for IBM POWER
- Red Hat Enterprise Linux 6 for IBM POWER

Support for operating systems is based on the combination of the expansion card and the blade server on which it is installed. See the IBM ServerProven website for the latest information about the specific versions and service packs supported. Select the blade server, and then select the expansion card to see the supported operating systems:http://www.ibm.com/systems/info/x86servers/serverproven/compat/us/

Warranty

There is a 1-year, customer-replaceable unit (CRU) limited warranty. When installed in a server, these adapters assume your system's base warranty and any IBM ServicePac® upgrade.

Physical specifications

The dimensions and weight of the adapter are as follows:

- Width: 100 mm (3.9 inches)
- Depth: 80 mm (3.1 inches)
- Weight: 13 g (0.3 lb)

Shipping dimensions and weight (approximate):

- Height: 58 mm (2.3 in)
- Width: 229 mm (9.0 in)
- Depth: 208 mm (8.2 in)
- Weight: 0.4 kg (0.89 lb)

Regulatory compliance

The adapter conforms to the following standards:

- United States FCC 47 CFR Part 15, Subpart B, ANSI C63.4 (2003), Class A
- United States UL 60950-1, Second Edition
- IEC/EN 60950-1, Second Edition
- FCC Verified to comply with Part 15 of the FCC Rules, Class A
- Canada ICES-003, issue 4, Class A
- UL/IEC 60950-1
- CSA C22.2 No. 60950-1-03
- Japan VCCI, Class A
- Australia/New Zealand AS/NZS CISPR 22:2006, Class A
- IEC 60950-1(CB Certificate and CB Test Report)
- Taiwan BSMI CNS13438, Class A
- Korea KN22, Class A; KN24
- Russia/GOST ME01, IEC-60950-1, GOST R 51318.22-99, GOST R 51318.24-99, GOST R 51317.3.2-2006, GOST R 51317.3.3-99
- IEC 60950-1 (CB Certificate and CB Test Report)
- CE Mark (EN55022 Class A, EN60950-1, EN55024, EN61000-3-2, EN61000-3-3)
- CISPR 22, Class A

Popular configurations

The adapters can be used in various configurations. The following figure shows CN4054 10Gb Virtual Fabric Adapters installed in both slots of the x240 (a model without the Embedded 10Gb Virtual Fabric Adapter), which in turn is installed in the chassis. The chassis also has four IBM Flex System Fabric EN4093 10Gb Scalable Switches, each with Upgrade 1 installed to enable 28 internal ports.

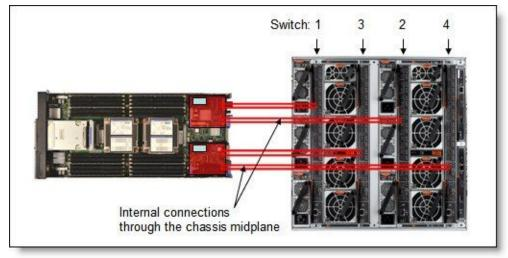


Figure 4. Example configuration

The following table lists the parts that are used in the configuration.

Part number/machine type	Description	Quantity
8737-x1x	IBM Flex System x240 Compute Node or other supported server (without Embedded 10Gb Virtual Fabric Adapter)	1 to 14
90Y3554	IBM Flex System CN4054 10Gb Virtual Fabric Adapter	2 per server
8721-A1x	IBM Flex System Enterprise Chassis	1
95Y3309	IBM Flex System Fabric EN4093R 10Gb Scalable Switch	4
49Y4798	IBM Flex System Fabric EN4093 10Gb Scalable Switch (Upgrade 1)	4

Table 6. Components used when connecting the adapter to the 10 GbE switches

Related publications

For more information refer to the following resources:

- IBM Flex System Fabric EN4093 10Gb Scalable Switch Product Guide http://www.redbooks.ibm.com/abstracts/tips0864.html
- IBM Flex System EN4091 10Gb Ethernet Pass-thru Product Guide http://www.redbooks.ibm.com/abstracts/tips0865.html
- IBM Flex System EN2092 1Gb Ethernet Scalable Switch Product Guide http://www.redbooks.ibm.com/abstracts/tips0861.html
- IBM Flex System x240 Compute Node Product Guide http://www.redbooks.ibm.com/abstracts/tips0860.html
- IBM Flex System p260 and p460 Compute Node Product Guide http://www.redbooks.ibm.com/abstracts/tips0880.html
- IBM Flex System Information Center (User's Guides for servers and options) http://publib.boulder.ibm.com/infocenter/flexsys/information
- IBM Flex System Interoperability Guide http://www.redbooks.ibm.com/fsig
- IBM Redbooks® publication IBM Flex System Products and Technology, SG24-7984 http://www.redbooks.ibm.com/abstracts/sg247984.html
- IBM Redbooks Product Guides for IBM Flex System servers and options http://www.redbooks.ibm.com/Redbooks.nsf/portals/PureSystems?Open&page=pgbycat
- IBM Configurator for e-business (e-config) http://ibm.com/services/econfig/
- IBM System x and Cluster Solutions configurator (x-config) http://ibm.com/products/hardware/configurator/americas/bhui/asit/
- IBM System x Configuration and Options Guide: http://ibm.com/systems/xbc/cog/
- ServerProven for IBM Flex System http://ibm.com/systems/info/x86servers/serverproven/compat/us/flexsystems.html

Notices

This information was developed for products and services offered in the U.S.A.

IBM may not offer the products, services, or features discussed in this document in other countries. Consult your local IBM representative for information on the products and services currently available in your area. Any reference to an IBM product, program, or service is not intended to state or imply that only that IBM product, program, or service may be used. Any functionally equivalent product, program, or service that does not infringe any IBM intellectual property right may be used instead. However, it is the user's responsibility to evaluate and verify the operation of any non-IBM product, program, or service. IBM may have patents or pending patent applications covering subject matter described in this document. The furnishing of this document does not give you any license to these patents. You can send license inquiries, in writing, to:

IBM Director of Licensing, IBM Corporation, North Castle Drive, Armonk, NY 10504-1785 U.S.A.

The following paragraph does not apply to the United Kingdom or any other country where such provisions are inconsistent with local law: INTERNATIONAL BUSINESS MACHINES CORPORATION PROVIDES THIS PUBLICATION "AS IS" WITHOUT WARRANTY OF ANY KIND, EITHER EXPRESS OR IMPLIED, INCLUDING, BUT NOT LIMITED TO, THE IMPLIED WARRANTIES OF NON-INFRINGEMENT, MERCHANTABILITY OR FITNESS FOR A PARTICULAR PURPOSE. Some states do not allow disclaimer of express or implied warranties in certain transactions, therefore, this statement may not apply to you. This information could include technical inaccuracies or typographical errors. Changes are periodically made to the information herein; these changes will be incorporated in new editions of the publication. IBM may make improvements and/or changes in the product(s) and/or the program(s) described in this publication at any time without notice.

Any references in this information to non-IBM Web sites are provided for convenience only and do not in any manner serve as an endorsement of those Web sites. The materials at those Web sites are not part of the materials for this IBM product and use of those Web sites is at your own risk.IBM may use or distribute any of the information you supply in any way it believes appropriate without incurring any obligation to you. Information concerning non-IBM products was obtained from the suppliers of those products, their published announcements or other publicly available sources. IBM has not tested those products. Questions on the capabilities of non-IBM products should be addressed to the suppliers of those products. This information contains examples of data and reports used in daily business operations. To illustrate them as completely as possible, the examples include the names of individuals, companies, brands, and products. All of these names are fictitious and any similarity to the names and addresses used by an actual business enterprise is entirely coincidental.

Any performance data contained herein was determined in a controlled environment. Therefore, the results obtained in other operating environments may vary significantly. Some measurements may have been made on development-level systems and there is no guarantee that these measurements will be the same on generally available systems. Furthermore, some measurement may have been estimated through extrapolation. Actual results may vary. Users of this document should verify the applicable data for their specific environment.

COPYRIGHT LICENSE:

This information contains sample application programs in source language, which illustrate programming techniques on various operating platforms. You may copy, modify, and distribute these sample programs in any form without payment to IBM, for the purposes of developing, using, marketing or distributing application programs conforming to the application programming interface for the operating platform for which the sample programs are written. These examples have not been thoroughly tested under all conditions. IBM, therefore, cannot guarantee or imply reliability, serviceability, or function of these programs.

© Copyright International Business Machines Corporation 2012. All rights reserved.

Note to U.S. Government Users Restricted Rights -- Use, duplication or disclosure restricted by GSA ADP Schedule Contract with IBM Corp.

This document was created or updated on December 26, 2013.

Send us your comments in one of the following ways:

- Use the online Contact us review form found at: ibm.com/redbooks
- Send your comments in an e-mail to: redbook@us.ibm.com
- Mail your comments to: IBM Corporation, International Technical Support Organization Dept. HYTD Mail Station P099 2455 South Road Poughkeepsie, NY 12601-5400 U.S.A.

This document is available online at http://www.ibm.com/redbooks/abstracts/tips0868.html .

Trademarks

IBM, the IBM logo, and ibm.com are trademarks or registered trademarks of International Business Machines Corporation in the United States, other countries, or both. These and other IBM trademarked terms are marked on their first occurrence in this information with the appropriate symbol (® or ™), indicating US registered or common law trademarks owned by IBM at the time this information was published. Such trademarks may also be registered or common law trademarks in other countries. A current list of IBM trademarks is available on the Web at http://www.ibm.com/legal/copytrade.shtml

The following terms are trademarks of the International Business Machines Corporation in the United States, other countries, or both:

IBM® IBM Flex System™ Power Systems™ Redbooks® Redbooks (logo)® System x®

The following terms are trademarks of other companies:

Intel, Intel logo, Intel Inside logo, and Intel Centrino logo are trademarks or registered trademarks of Intel Corporation or its subsidiaries in the United States and other countries.

Java and all Java-based trademarks are trademarks of Sun Microsystems, Inc. in the United States, other countries, or both.

Other company, product, or service names may be trademarks or service marks of others.