



Product Overview

High-performance businesses demand high-performance networking solutions. The Juniper Networks EX2200 Ethernet Switch offers an economical, entry-level, stand-alone solution for access-layer deployments in branch and remote offices, as well as campus networks.

Product Description

Featuring complete Layer 2 and basic Layer 3 switching capabilities, the Juniper Networks® EX2200 line of fixed configuration Ethernet switches satisfies the branch and low-density wiring closet connectivity requirements of today's high-performance businesses. Four platform configurations are available offering 24 and 48 10/100/1000BASE-T ports with or without Power over Ethernet (PoE). The PoE-enabled EX2200 models deliver 15.4 watts of standards-based 802.3af Class 3 PoE on all ports for supporting networked devices such as telephones, video cameras, and wireless LAN (WLAN) access points in converged networks. The EX2200 PoE-enabled switches are also capable of supporting standards-based 802.3at¹ PoE+ for powering networked devices like multiple radio IEEE 802.11n wireless access points and video phones that may require more power than is available with IEEE 802.3af.

Additional features include:

- Four front panel small form-factor pluggable transceiver (SFP) GbE uplink ports provide high-speed connectivity to aggregation layer switches or other upstream devices.
- Fixed power supply and uplink ports ensure operational simplicity.
- Low power consumption, low acoustic fans, and small 10-inch wide footprint enable flexible, environmentally friendly deployment.
- Support for L2 protocols as well as L3 protocols like RIP and static routing in base license.
- Optional enhanced license* for supporting additional L3 protocols such as OSPF, Internet Group Management Protocol (IGMP v1/v2/v3), and Protocol Independent Multicast (PIM).
- Single release train for Juniper Networks Junos® operating system ensures consistent control plane feature implementation.
- · Modular Junos OS prevents a switch reboot if a single protocol feature fails.
- · Managed through a single application, Juniper Networks Network and Security Manager.
- Integrates with Juniper Networks Unified Access Control to provide per-user access control and policing.
- Limited lifetime switch hardware warranty provides return-to-factory switch replacement.
- Built-in Web interface (Juniper Networks J-Web Software).

1

^{*}Planned for future release

Product Overview

The Juniper Networks EX2200 line of Ethernet switches offers a compact, high-performance solution for supporting today's converged network access deployments.

Each EX2200 switch includes an application-specific integrated circuit (ASIC)-based Packet Forwarding Engine (PFE) with an integrated CPU to consistently deliver wire-rate forwarding, even with all control plane features enabled. Based on existing, field proven Juniper Networks technology, the PFE brings the same level of carrier-class performance and reliability to the EX2200 switches that Juniper Networks routers bring to the world's largest service provider networks.

Architecture and Key Components

The EX2200 occupies a single rack unit, delivering a compact solution for crowded wiring closets and access locations where space and power are at a premium. The EX2200 switch's 10-inch depth and low acoustics also make it ideal for open office deployments.

Each EX2200 switch supports four fixed front panel GbE uplink ports with pluggable optics (purchased separately) for high-speed backbone or link aggregation connections between wiring closets and upstream aggregation switches. The EX2200 also features a front panel mode button that offers a simple interface for bringing devices up and selecting LED modes.

A dedicated rear panel RJ-45 Ethernet port is available for out-of-band management, while a rear panel USB port can be used to easily upload the Junos operating system and configuration files.

Features and Benefits

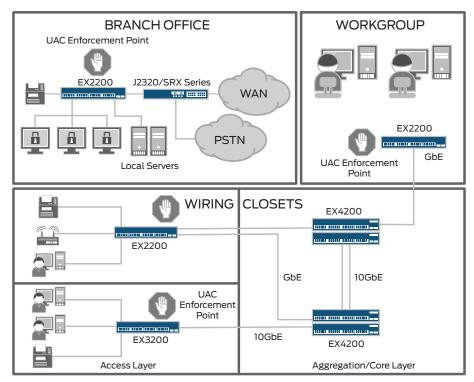
High Availability Features

- Redundant Trunk Group (RTG): To avoid the complexities of the Spanning Tree Protocol (STP) without sacrificing network resiliency, the EX2200 employs a redundant trunk group to provide the necessary port redundancy and simplify switch configuration.
- Power resiliency through external redundant power supply: The EX2200 supports an optional redundant power supply (RPS) unit¹ which provides power resiliency.

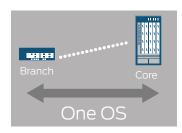
Junos Operating System

The EX2200 runs the same Junos OS used by other Juniper Networks EX Series Ethernet Switches, as well as all of Juniper's routers and Juniper Networks SRX Series Services Gateways. By utilizing a common operating system, Juniper delivers a consistent implementation and operation of control plane features across all products. To maintain that consistency, Junos OS adheres to a highly disciplined development process that uses a single source code, follows a single quarterly release train, and employs a highly available modular architecture that prevents isolated failures from bringing down an entire system.

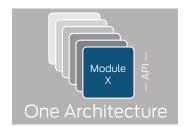
These attributes are fundamental to the core value of the software, enabling all Junos OS-powered products to be updated simultaneously with the same software release. All features are fully regression-tested, making each new release a true superset of the previous version; customers can deploy the software with complete confidence that all existing capabilities will be maintained and operate in the same way.



The EX2200 line provides a high-performance solution for converged networks in branch offices as well as campus wiring closets.







Junos OS uses a single source code, adheres to a consistent and predictable release train, and employs a single modular architecture.

Converged Environments

The EX2200 provides the highest levels of flexibility and features in its class for the most demanding converged data, voice, and video environments, delivering a reliable platform for unifying enterprise communications.

By providing a full 15.4 watts of Class 3 PoE to VoIP telephones, closed-circuit security cameras, wireless access points, and other IP-enabled devices, the EX2200 delivers a future proofed solution for converging disparate networks onto a single IP infrastructure. The EX2200 PoE switches are also capable of supporting 802.3at standards-based PoE+* for powering networked devices like multiple radio IEEE 802.11n wireless access points, and video phones that may require more power than available with IEEE 802.3af.

To ease deployment, the EX2200 supports the industry-standard Link Layer Discovery Protocol (LLDP) and LLDP-Media Endpoint Discovery (LLDP-MED) protocol, enabling the switches to automatically discover Ethernet-enabled devices, determine their power requirements, and assign virtual LAN (VLAN) membership.

In addition, the EX2200 supports rich quality-of-service (QoS) functionality for prioritizing data, voice, and video traffic. The switches support eight class-of-service (CoS) queues on every port, enabling them to maintain multilevel, end-to-end traffic prioritizations. The EX2200 also supports a wide range of policy options, including strict priority, low-latency, weighted random early detection (WRED), and shaped deficit weighted round-robin (SDWRR) queuing.

Security

The EX2200 fully integrates with Juniper Networks Unified Access Control, which consolidates all aspects of a user's identity, device, and location. This enables administrators to enforce access control and security down to the individual port or user levels.

Working as an enforcement point within UAC, the EX2200 provides both standards-based 802.1X port-level access control for multiple devices per port, as well as Layer 2-4 policy enforcement based on user identity, location, and/or device. A user's identity, device type, machine posture check, and location can be used to determine whether access should be granted and for how long. If access is granted, the switch assigns the user's device to a specific VLAN based on authorization policy. The switch can also apply security policies, QoS policies, or both, or it *Planned for future release

can mirror user traffic to a central location for logging, monitoring, or threat detection by intrusion prevention systems.

The EX2200 also provides a full complement of integrated port security and threat detection features, including Dynamic Host Configuration Protocol (DHCP) snooping, Dynamic ARP Inspection (DAI), and media access control (MAC) limiting to defend against internal and external spoofing, man-in-the-middle and denial of service (DoS) attacks.

Simplified Management and Operations

The EX2200 includes port profiles that allow network administrators to automatically configure ports with security, QoS, and other parameters based on the type of device connected to the port. Six preconfigured profiles are available, including default, desktop, desktop plus IP phone, WLAN access point, routed uplink, and Layer 2 uplink. Users can select from the existing profiles or create their own and apply them through the command-line interface (CLI), J-Web Software interface, or management system.

Four system management options are available for the EX2200 line. The standard Junos OS CLI management interface offers the same granular capabilities and scripting parameters found in any router powered by the Junos operating system. The EX2200 also includes the integrated J-Web interface, an embedded webbased device manager that allows users to configure, monitor, troubleshoot, and perform system maintenance on individual switches via a browser-based graphical interface.

When managing a group of EX2200 switches, the Network and Security Manager provides system-level management across all Juniper Networks switches in the network from a single console.

Finally, EX2200 fault, configuration, and performance data can be exported to leading third-party management systems such as HP OpenView, IBM Tivoli, and Computer Associates Unicenter software, providing a complete, consolidated view of network operations.

Limited Lifetime Warranty

The EX2200 includes a limited lifetime hardware warranty that provides return-to-factory switch replacement for as long as the original purchaser owns the product. Power supplies and fan trays are covered for a period of five years. For complete details, please visit www.juniper.net/support/warranty/.



EX2200 Ethernet Switch Specifications

Physical Specifications

Dimensions (W x H x D)

- Width: 17.4 in (44.1 cm) for desktop installations
 17.5 in (44.6 cm) with rack-mount brackets
- · Height: 1.75 in (4.45 cm) for 1U installations
- Depth: 10 in (25.43 cm)

Weight

- EX2200-24T: 6 lb (2.7 kg)
- EX2200-24P: 8 lb (3.6 kg)
- EX2200-48T: 8 lb (3.6 kg)
- EX2200-48P: 10 lb (4.5 kg)

Environmental Ranges

- Operating temperature: 32° to 113° F (0° to 45° C)
- Storage temperature: -40° to 158° F (-40° to 70° C)
- Operating altitude: up to 10,000 ft (3,048 m)
- Non-operating altitude: up to 16,000 ft (4,877 m)
- Relative humidity operating: 10% to 85% (non-condensing)
- Relative humidity non-operating: 0% to 95% (non-condensing)

Power Options

MODEL	MAXIMUM SYSTEM POWER CONSUMPTION (INPUT POWER WITHOUT POE)	TOTAL POE POWER BUDGET
EX2200-24T-4G	50 W AC	0
EX2200-24P-4G	60 W AC	405 W
EX2200-48T-4G	76 W AC	0
EX2200-48P-4G	91 W AC	405 W

Cooling

Airflow:

24T/48T: 11 cfm24P/48P: 16.4 cfm

Hardware Specifications

Switching Engine Model: Store and forward

DRAM: 512 MBFlash: 1 GB

· CPU: 800 MHz ARM CPU

• GbE port density per system:

- 24P/24T: 28 (24 host ports + four-port GbE uplinks)

- 48P/48T: 52 (48 host ports+ four-port GbE uplinks)

Optics

- 100 Mbps optic/connector type: LC SFP fiber supporting 100BASE-FX SFP (multimode) and BX (single strand)
- 10/100/1000BASE-T connector type RJ-45
- GbE SFP optic/connector type: RJ-45, or LC SFP fiber supporting 1000BASE-T SFP, SX (multimode), LX (single-mode), or LH/ZX (single-mode)

Physical Layer

- · Physical port redundancy: Redundant Trunk Group (RTG)
- Time-domain reflectometry (TDR) for detecting cable breaks and shorts
- Auto MDI/MDIX (medium-dependent interface/mediumdependent interface crossover) support
- Port speed downshift/setting maximum advertised speed on 10/100/1000BASE-T ports

Packet Switching Capacities

24P/24T: 56 Gbps48P/48T: 104 Gbps

40F/401.104 Gbps

Layer 2 Throughput (Mpps)

- · 24P/24T: 41.7 Mpps (wire speed)
- 48P/48T: 77.4 Mpps (wire speed)

Layer 2 Switching

- · Maximum MAC addresses per system: 8,000
- Static MAC entries: 8,000
- · Jumbo frames: 9216 bytes
- · Number of VLANs: 1,024
- Port-based VLAN
- · MAC-based VLAN
- · Voice VLAN
- Compatible with Per-VLAN Spanning Tree Plus (PVST+)
- RVI (Routed VLAN Interface)
- IEEE 802.1AB: Link Layer Discovery Protocol (LLDP)
- · LLDP-MED with VoIP integration
- · IEEE 802.1D: Spanning Tree Protocol
- · IEEE 802.1p: CoS prioritization
- IEEE 802.1Q: VLAN tagging
- IEEE 802.1s: Multiple Spanning Tree Protocol (MSTP)
- Number of MST instances supported: 64
- IEEE 802.1w: Rapid Spanning Tree Protocol (RSTP)
- · IEEE 802.1X: Port Access Control
- IEEE 802.3: 10BASE-T
- IEEE 802.3u: 100BASE-T
- · IEEE 802.3ab: 1000BASE-T
- · IEEE 802.3z: 1000BASE-X
- · IEEE 802.3af: PoE
- · IEEE 802.3x: Pause Frames/Flow Control
- · IEEE 802.3ad: Link Aggregation Control Protocol (LACP)

Layer 3 Features: IPv4

- Maximum number of Address Resolution Protocol (ARP) entries: 2,000
- · Maximum number of IPv4 unicast routes in hardware: 6500
- Routing protocols: RIPv1/v2
- Static routing

Supported RFCs

- RFC 2925 MIB for remote ping, trace
- · RFC 1122 Host requirements
- RFC 768 UDP
- RFC 791 IP
- RFC 783 Trivial File Transfer Protocol (TFTP)
- · RFC 792 Internet Control Message Protocol (ICMP)
- RFC 793 TCP
- RFC 826 ARP
- · RFC 894 IP over Ethernet
- · RFC 903 Reverse ARP (RARP)
- RFC 906 TFTP bootstrap
- · RFC 1027 Proxy ARP
- · RFC 2068 HTTP server
- · RFC 1812 Requirements for IP Version 4 routers
- · RFC 1519 Classless Interdomain Routing (CIDR)
- RFC 1256 IPv4 ICMP Router Discovery (IRDP)
- RFC 1058 RIP v1
- RFC 2453 RIP v2
- · RFC 1492 TACACS+
- · RFC 2138 RADIUS authentication
- · RFC 2139 RADIUS accounting
- RFC 3579 RADIUS Extensible Authentication Protocol (EAP) support for 802.1X
- · RFC 5176 Dynamic Authorization Extensions to RADIUS
- RFC 2267 Network ingress filtering
- RFC 2030 Simple Network Time Protocol (SNTP)
- RFC 854 Telnet client and server
- · RFC 951, 1542 BootP
- RFC 2131 BOOTP/DHCP relay agent and DHCP server
- · RFC 1591 Domain Name System (DNS)
- · RFC 2474 DiffServ Precedence, including 8 queues/port
- RFC 2598 DiffServ Expedited Forwarding (EF)
- RFC 2597 DiffServ Assured Forwarding (AF)
- LLDP Media Endpoint Discovery (LLDP-MED), ANSI/TIA-1057, draft 08

Security

- MAC limiting
- · Allowed MAC addresses—configurable per port
- · Dynamic ARP inspection (DAI)
- · Proxy ARP
- Static ARP support
- DHCP snooping
- IP source guard
- 802.1X port-based
- · 802.1X multiple supplicants
- · 802.1X with VLAN assignment
- 802.1X with authentication bypass access (based on host MAC address)
- · 802.1X with VoIP VLAN support
- · 802.1X dynamic ACL based on RADIUS attributes
- 802.1X Supported EAP types: Message Digest 5 (MD5), Transport Layer Security (TLS), Tunneled Transport Layer Security (TTLS), Protected Extensible Authentication Protocol (PEAP)
- Access control lists (ACLs) (Junos OS firewall filters)
- · Port-based ACL (PACL)—ingress
- VLAN-based ACL (VACL)—ingress and egress
- · Router-based ACL (RACL)—ingress and egress

Security (continued)

- · ACL entries (ACE) in hardware per system: 1,500
- · ACL counter for denied packets
- · ACL counter for permitted packets
- Ability to add/remove/change ACL entries in middle of list (ACL editing)
- · L2-L4 ACL
- · Trusted Network Connect (TNC) certified
- · Static MAC authentication
- MAC-RADIUS
- · Control plane DoS protection

High Availability

- External redundant power supply (RPS) option¹
- · Link Aggregation
- · 802.3ad (LACP) support:
 - Number of LAGs supported: 32
 - Maximum number of ports per LAG: 8
- · LAG load sharing algorithm—Bridged Unicast Traffic:
 - IP: S/D MAC, S/D IP
 - TCP/UDP: S/D MAC, S/D IP, S/D Port
 - Non-IP: S/D MAC
- · LAG sharing algorithm—Routed Unicast Traffic:
 - IP: S/D IP
 - TCP/UDP: S/D IP, S/D Port
- · LAG load sharing algorithm—Bridged Multicast Traffic:
 - IP: S/D MAC, S/D IP
 - TCP/UDP: S/D MAC, S/D IP, S/D Port
 - Non-IP: S/D MAC
- · LAG sharing algorithm—Routed Multicast Traffic:
 - IP: S/D IP
 - TCP/UDP: S/D IP, S/D Port
- · Tagged ports support in LAG

Quality of Service (QoS)

- · Layer 2 OoS
- · Layer 3 QoS
- · Ingress policing: 1 rate 2 color
- · Hardware queues per port: 8
- Scheduling methods (egress): Strict Priority (SP), shaped deficit weighted round-robin (SDWRR)
- · 802.1p, DSCP /IP precedence trust and marking
- L2-L4 classification criteria: Interface, MAC address, Ethertype, 802.1p, VLAN, IP address, DSCP/IP precedence, TCP/UDP port numbers, etc.
- · Congestion avoidance capabilities: Tail drop

Multicast

· IGMP snooping entries: 1,000

Services and Manageability

- · Junos OS CLI
- Web interface (J-Web)
- · Out-of-band management: Serial, 10/100BASE-T Ethernet
- ASCII configuration
- · Rescue configuration
- Configuration rollback
- Image rollback
- · Element management tools: Network and Security Manager
- Proactive services support via Advanced Insight Solutions (AIS)
- Simple Network Management Protocol (SNMP): v1, v2c, v3
- · Remote monitoring (RMON) (RFC 2819) Groups 1, 2, 3, 9
- · Network Time Protocol (NTP)

Services and Manageability (continued)

- DHCP server
- DHCP client and DHCP proxy
- · DHCP relay and helper
- · RADIUS authentication
- TACACS+ authentication
- · SSHv2
- Secure copy
- HTTP/HTTPs
- DNS resolver
- · Syslog logging
- Temperature sensor
- · Configuration backup via FTP/secure copy

Supported MIBs

- · RFC 1155 Structure of Management Information (SMI)
- RFC 1157 SNMPv1
- RFC 1905 RFC 1907 SNMP v2c, SMIv2 and revised MIB-II
- RFC 2570-2575 SNMPv3, user-based security, encryption, and authentication
- RFC 2576 Coexistence between SNMP Version 1, Version 2 and Version 3
- RFC 1212, RFC 1213, RFC 1215 MIB-II, Ethernet-like MIB, and TRAPs
- RFC 2578 SNMP Structure of Management Information MIB
- RFC 2579 SNMP Textual Conventions for SMIv2
- RFC 2925 Ping/traceroute MIB
- · RFC 2665 Ethernet-like interface MIB
- · RFC 1643 Ethernet MIB
- · RFC 1493 Bridge MIB
- RFC 2096 IPv4 Forwarding Table MIB
- RFC 2011 SNMPv2 for IP using SMIv2
- RFC 2012 SNMPv2 for transmission control protocol using SMIv2
- RFC 2013 SNMPv2 for user datagram protocol using SMIv2
- · RFC 2863 Interface MIB
- · RFC 3413 SNMP Application MIB
- RFC 3414 User-based security model for SNMPv3
- RFC 3415 View-based Access Control Model for SNMP
- RFC 3621 PoE-MIB (PoE switches only)
- · RFC 1724 RIPv2 MIB
- RFC 2863 Interface Group MIB
- · RFC 2819 RMON MIB
- RFC 2287 System Application Packages MIB
- · RFC 4188 STP and extensions MIB
- RFC 4363 Definitions of managed objects for bridges with traffic classes, multicast filtering, and VLAN extensions
- · RFC 2922 LLDP MIB
- Draft blumenthal aes usm 08
- · Draft reeder snmpv3 usm 3desede -00

Troubleshooting

- · Debugging: CLI via console, telnet, or SSH
- Diagnostics: Show and debug command statistics
- Traffic mirroring (port)
- · Traffic mirroring (VLAN)
- · ACL-based mirroring
- Mirroring destination ports per system: 1
- · LAG port monitoring
- · Multiple destination ports monitored to 1 mirror (N:1)
- · Maximum number of mirroring sessions: 1
- · Mirroring to remote destination (over L2): 1 destination VLAN
- · IP tools: Extended ping and trace
- · Juniper Networks commit and rollback

Warranty

· Limited lifetime switch hardware warranty

Safety Certifications

- · UL-UL60950-1 (First Edition)
- C-UL to CAN/CSA 22.2 No.60950-1 (First Edition)
- · TUV/GS to EN 60950-1, Amendment A1-A4, A11
- · CB-IEC60950-1, all country deviations

Electromagnetic Compatibility Certifications

- · FCC 47CFR Part 15 Class A
- EN 55022 Class A
- · ICES-003 Class A
- · VCCI Class A
- · AS/NZS CISPR 22 Class A
- · CISPR 22 Class A
- EN 55024
- · EN 300386
- . CF

Environmental

Reduction of Hazardous Substances (ROHS) 6

Noise Specifications

 Noise measurements based on operational tests taken from bystander position (front) and performed at 23° C in compliance with ISO 7779

MODEL	ACOUSTIC NOISE IN DBA
EX2200-24T-4G	42.3
EX2200-24P-4G	48.1
EX2200-48T-4G	42.4
EX2200-48P-4G	47.7

Telco

· CLEI code

Juniper Networks Services and Support

Juniper Networks is the leader in performance-enabling services and support, which are designed to accelerate, extend, and optimize your high-performance network. Our services allow you to bring revenue-generating capabilities online faster so you can realize bigger productivity gains and faster rollouts of new business models and ventures. At the same time, Juniper Networks ensures operational excellence by optimizing your network to maintain required levels of performance, reliability, and availability. For more details, please visit www.juniper.net/us/en/products-services/.

Ordering Information

Ordering information		
MODEL NUMBER	DESCRIPTION	
Switches		
EX2200-24T-4G	24-port 10/100/1000BASE-T Ethernet Switch with four SFP Gigabit Ethernet uplink ports	
EX2200-24P-4G	24-port 10/100/1000BASE-T Ethernet Switch with PoE and four SFP Gigabit Ethernet uplink ports	
EX2200-48T-4G	48-port 10/100/1000BASE-T Ethernet Switch with four SFP Gigabit Ethernet uplink ports	
EX2200-48P-4G	48-port 10/100/1000BASE-T Ethernet Switch with PoE and four SFP Gigabit Ethernet uplink ports	
Pluggable Optics		
EX-SFP-1FE-FX	SFP 100BASE-FX; LC connector; 1310 nm; 2 km reach on multimode fiber	
EX-SFP-FE20KT13R15	SFP 100BASE-BX; LC connector; TX 1310 nm/RX 1550 nm; 20 km reach on single-strand, single-mode fiber	
EX-SFP-FE20KT15R13	SFP 100BASE-BX; LC connector; TX 1550 nm/RX 1310 nm; 20 km reach on single-strand, single-mode fiber	
EX-SFP-IGE-T	SFP 10/100/1000BASE-T copper; RJ-45 connector; 100 m reach on UTP	
EX-SFP-IGE-SX	SFP 1000BASE-SX; LC connector; 850 nm; 550 m reach on multimode fiber	
EX-SFP-IGE-LX	SFP 1000BASE-LX; LC connector; 1310 nm; 10 km reach on single-mode fiber	
EX-SFP-1GE-LH	SFP 1000BASE-LH; LC connector; 1550 nm; 70 km reach on single-mode fiber	

About Juniper Networks

Juniper Networks, Inc. is the leader in high-performance networking. Juniper offers a high-performance network infrastructure that creates a responsive and trusted environment for accelerating the deployment of services and applications over a single network. This fuels high-performance businesses. Additional information can be found at www.juniper.net.

Corporate and Sales Headquarters

Juniper Networks, Inc. 1194 North Mathilda Avenue Sunnyvale, CA 94089 USA Phone: 888.JUNIPER (888.586.4737) or 408.745.2000 Fax: 408.745.2100 www.juniper.net

APAC Headquarters

Juniper Networks (Hong Kong) 26/F, Cityplaza One 1111 King's Road Taikoo Shing, Hong Kong Phone: 852.2332.3636 Fax: 852.2574.7803

EMEA Headquarters

Juniper Networks Ireland Airside Business Park Swords, County Dublin, Ireland Phone: 35.31.8903.600 EMEA Sales: 00800.4586.4737

Fax: 35.31.8903.601

To purchase Juniper Networks solutions, please contact your Juniper Networks representative at 1-866-298-6428 or authorized reseller.

 $Copyright\ 2010\ Juniper\ Networks, Inc.\ All\ rights\ reserved.\ Juniper\ Networks, the\ Juniper\ Networks\ logo,\ Junos,\ All\ rights\ reserved.$ $Net Screen, and Screen OS\ are\ registered\ trademarks\ of\ Juniper\ Networks, Inc.\ in\ the\ United\ States\ and\ other$ $countries. All other trademarks, service \, marks, registered \, marks, or registered \, service \, marks \, are \, the \, property \, of \, all \, controls \, and \, controls \, are \, the \, property \, of \, countries. \, All \, controls \, are \, the \, property \, of \, countries \, are \, the \, property \, are \, the$ $their respective \ owners. \ Juniper \ Networks \ assumes \ no \ responsibility \ for \ any \ inaccuracies \ in \ this \ document. \ Juniper \ Networks \ assumes \ no \ responsibility \ for \ any \ inaccuracies \ in \ this \ document.$ $Networks \, reserves \, the \, right \, to \, change, modify, \, transfer, or \, otherwise \, revise \, this \, publication \, without \, notice.$

1000307-002-EN Feb 2010



Printed on recycled paper